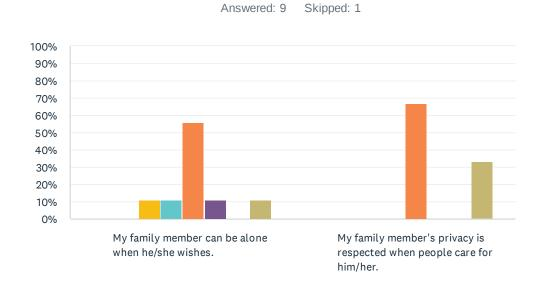
Never Always

Q1 Privacy: For each statement, please answer with one of the available choices.



Rarely

Don't Know

	NEVER	RARELY	SOMETIMES	MOST OF THE TIME	ALWAYS	DON'T KNOW	REFUSED	NO RESPONSE	TOTAL
My family member can be alone when he/she wishes.	0.00%	0.00%	11.11%	11.11% 1	55.56% 5	11.11% 1	0.00%	11.11% 1	9
My family member's privacy is respected when people care for him/her.	0.00%	0.00%	0.00%	0.00%	66.67% 6	0.00%	0.00%	33.33% 3	9

Sometimes

Refused

Most of the...

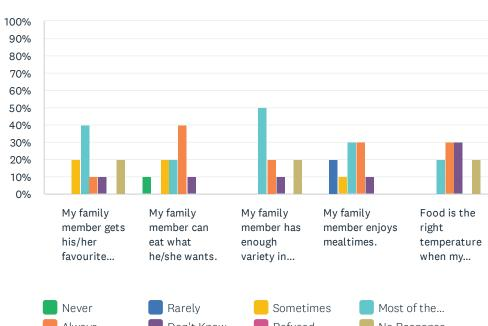
No Response

TOTAL

10

Q2 Food and Meals: For each statement, please answer one of the available choices.

Answered: 10 Skipped: 0

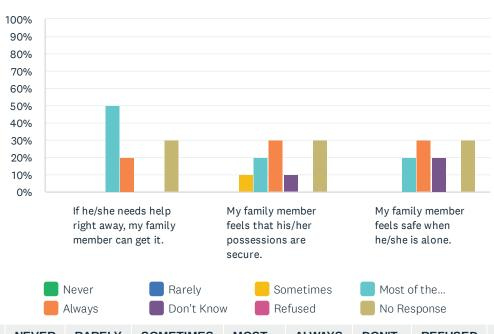


	Always		Don't Know		efused No Res		ponse	
	NEVER	RARELY	SOMETIMES	MOST OF THE TIME	ALWAYS	DON'T KNOW	REFUSED	NO RESPONSE
My family member gets his/her favourite foods in this home.	0.00%	0.00%	20.00%	40.00% 4	10.00%	10.00%	0.00%	20.00%

favourite foods in this home.									
My family member	10.00%	0.00%	20.00%	20.00%	40.00%	10.00%	0.00%	0.00%	
can eat what he/she wants.	1	0	2	2	4	1	0	0	10
My family member	0.00%	0.00%	0.00%	50.00%	20.00%	10.00%	0.00%	20.00%	
has enough variety in his/her meals.	0	0	0	5	2	1	0	2	10
My family	0.00%	20.00%	10.00%	30.00%	30.00%	10.00%	0.00%	0.00%	
member enjoys mealtimes.	0	2	1	3	3	1	0	0	10
Food is the right	0.00%	0.00%	0.00%	20.00%	30.00%	30.00%	0.00%	20.00%	
temperature when my family member gets to eat it.	0	0	0	2	3	3	0	2	10

Q3 Safety and Security: For each statement, please answer one of the available choices.

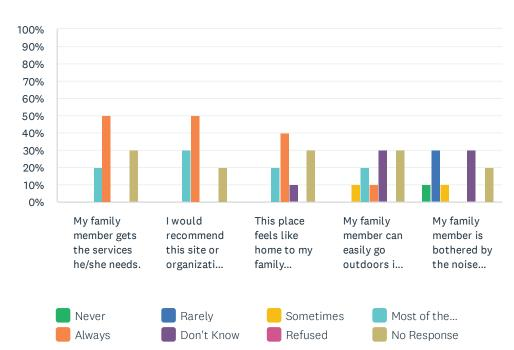
Answered: 10 Skipped: 0



	NEVER	RARELY	SOMETIMES	MOST OF THE TIME	ALWAYS	DON'T KNOW	REFUSED	NO RESPONSE	TOTAL
If he/she needs help right away, my family member can get it.	0.00%	0.00%	0.00%	50.00% 5	20.00%	0.00%	0.00%	30.00%	10
My family member feels that his/her possessions are secure.	0.00%	0.00%	10.00%	20.00%	30.00%	10.00%	0.00%	30.00%	10
My family member feels safe when he/she is alone.	0.00%	0.00%	0.00%	20.00%	30.00%	20.00%	0.00%	30.00%	10

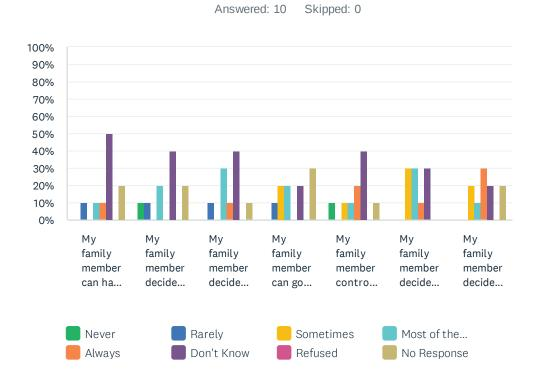
Q4 Comfort Items: For each statement, please answer with one of the available choices.

Answered: 10 Skipped: 0



	NEVER	RARELY	SOMETIMES	MOST OF THE TIME	ALWAYS	DON'T KNOW	REFUSED	NO RESPONSE	TOTAL
My family member gets the services he/she needs.	0.00%	0.00%	0.00%	20.00%	50.00% 5	0.00%	0.00%	30.00%	10
I would recommend this site or organization to others.	0.00%	0.00%	0.00%	30.00%	50.00% 5	0.00%	0.00%	20.00%	10
This place feels like home to my family member.	0.00%	0.00%	0.00%	20.00%	40.00%	10.00%	0.00%	30.00%	10
My family member can easily go outdoors if he/she wants.	0.00%	0.00%	10.00%	20.00%	10.00%	30.00%	0.00%	30.00%	10
My family member is bothered by the noise here.	10.00%	30.00%	10.00% 1	0.00%	0.00%	30.00%	0.00%	20.00%	10

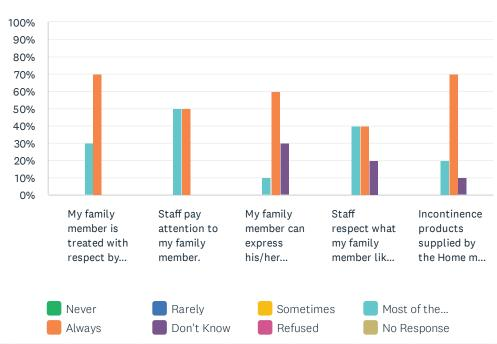
Q5 Daily Decision Items (Autonomy): For each statement, please answer with one of the available choices.



	NEVER	RARELY	SOMETIMES	MOST OF THE TIME	ALWAYS	DON'T KNOW	REFUSED	NO RESPONSE	TOTAL
My family member can have a bath or shower as often as he/she wants.	0.00%	10.00%	0.00%	10.00%	10.00%	50.00%	0.00%	20.00%	10
My family member decides when to get up.	10.00%	10.00%	0.00%	20.00%	0.00%	40.00%	0.00%	20.00%	10
My family member decides when to go to bed.	0.00%	10.00%	0.00%	30.00%	10.00%	40.00%	0.00%	10.00%	10
My family member can go where he/she wants on the "spur of the moment."	0.00%	10.00%	20.00%	20.00%	0.00%	20.00%	0.00%	30.00%	10
My family member controls who comes into his/her room.	10.00%	0.00%	10.00%	10.00%	20.00%	40.00%	0.00%	10.00%	10
My family member decides which clothes to wear.	0.00%	0.00%	30.00% 3	30.00%	10.00%	30.00%	0.00%	0.00%	10
My family member decides how to spend his/her time.	0.00%	0.00%	20.00%	10.00%	30.00%	20.00%	0.00%	20.00%	10

Q6 Respect by Staff: For each statement, please answer one of the available choices.

Answered: 10 Skipped: 0



	NEVER	RARELY	SOMETIMES	MOST OF THE TIME	ALWAYS	DON'T KNOW	REFUSED	NO RESPONSE	TOTAL
My family member is treated with respect by the staff.	0.00%	0.00%	0.00%	30.00%	70.00% 7	0.00%	0.00%	0.00%	10
Staff pay attention to my family member.	0.00%	0.00%	0.00%	50.00%	50.00%	0.00%	0.00%	0.00%	10
My family member can express his/her opinion without fear of consequences.	0.00%	0.00%	0.00%	10.00%	60.00%	30.00%	0.00%	0.00%	10
Staff respect what my family member likes and dislikes.	0.00%	0.00%	0.00%	40.00%	40.00%	20.00%	0.00%	0.00%	10
Incontinence products supplied by the Home meet the needs of my family member.	0.00%	0.00%	0.00%	20.00%	70.00% 7	10.00%	0.00%	0.00%	10

needs.

Q7 Staff Responsiveness: For each statement, please answer with one of the available choices.

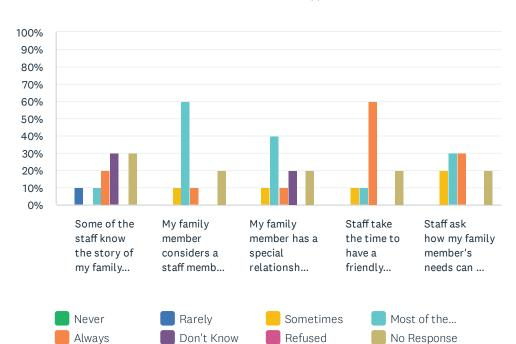
Answered: 10 Skipped: 0



	NEVER	RARELY	SOMETIMES	MOST OF THE TIME	ALWAYS	DON'T KNOW	REFUSED	NO RESPONSE	TOTA
The care and support my family member gets helps him/her live life the way he/she wants.	0.00%	0.00%	0.00%	40.00%	30.00%	10.00%	0.00%	20.00%	:
Staff respond quickly when my family member asks for assistance.	0.00%	0.00%	0.00%	50.00%	20.00%	0.00%	0.00%	30.00%	·
Caressant Care staff respond to my family member's suggestions.	0.00%	0.00%	0.00%	30.00%	30.00%	10.00%	0.00%	30.00%	·
My family member gets the health services that he/she	0.00%	0.00%	0.00%	30.00%	40.00% 4	0.00%	0.00%	30.00%	:

Q8 Staff-Resident Bonding: For each statement, please answer with one of the available choices.

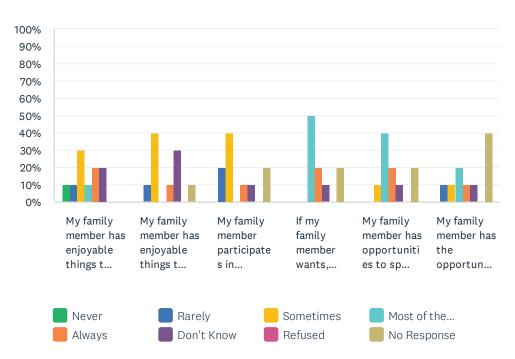
Answered: 10 Skipped: 0



	NEVER	RARELY	SOMETIMES	MOST OF THE TIME	ALWAYS	DON'T KNOW	REFUSED	NO RESPONSE	TOTAL
Some of the staff know the story of my family member's life.	0.00%	10.00%	0.00%	10.00%	20.00%	30.00%	0.00%	30.00%	10
My family member considers a staff member his/her friend.	0.00%	0.00%	10.00%	60.00%	10.00%	0.00%	0.00%	20.00%	10
My family member has a special relationship with a staff member.	0.00%	0.00%	10.00%	40.00%	10.00%	20.00%	0.00%	20.00%	10
Staff take the time to have a friendly conversation with my family member.	0.00%	0.00%	10.00%	10.00%	60.00%	0.00%	0.00%	20.00%	10
Staff ask how my family member's needs can be met.	0.00%	0.00%	20.00%	30.00%	30.00%	0.00%	0.00%	20.00%	10

Q9 Activities: For each statement, please answer with one of the available choices.

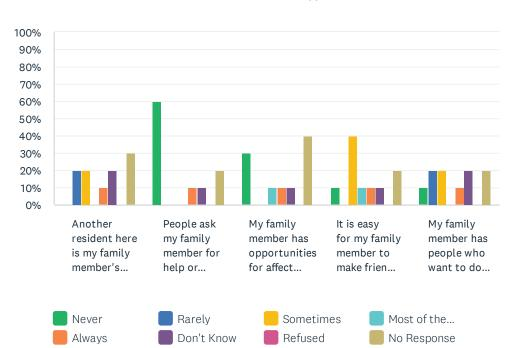




	NEVER	RARELY	SOMETIMES	MOST OF THE TIME	ALWAYS	DON'T KNOW	REFUSED	NO RESPONSE	TOTAL
My family member has enjoyable things to do here on weekends.	10.00%	10.00%	30.00%	10.00%	20.00%	20.00%	0.00%	0.00%	10
My family member has enjoyable things to do here in the evenings.	0.00%	10.00%	40.00%	0.00%	10.00%	30.00%	0.00%	10.00%	10
My family member participates in meaningful activities.	0.00%	20.00%	40.00%	0.00%	10.00%	10.00%	0.00%	20.00%	10
If my family member wants, he/she can participate in religious activities that have meaning to him/her.	0.00%	0.00%	0.00%	50.00%	20.00%	10.00%	0.00%	20.00%	10
My family member has opportunities to spend time with other like-minded residents.	0.00%	0.00%	10.00%	40.00%	20.00%	10.00%	0.00%	20.00%	10
My family member has the opportunity to explore new skills and interests.	0.00%	10.00%	10.00%	20.00%	10.00%	10.00%	0.00%	40.00%	10

Q10 Personal Relationships: For each statement, please answer with one of the available choices.

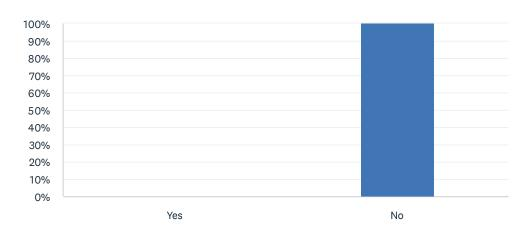
Answered: 10 Skipped: 0



	NEVER	RARELY	SOMETIMES	MOST OF THE TIME	ALWAYS	DON'T KNOW	REFUSED	NO RESPONSE	TOTAL
Another resident here is my family member's close friend.	0.00%	20.00%	20.00%	0.00%	10.00%	20.00%	0.00%	30.00%	10
People ask my family member for help or advice.	60.00%	0.00%	0.00%	0.00%	10.00%	10.00%	0.00%	20.00%	10
My family member has opportunities for affection or romance.	30.00%	0.00%	0.00%	10.00%	10.00%	10.00%	0.00%	40.00% 4	10
It is easy for my family member to make friends here.	10.00%	0.00%	40.00% 4	10.00%	10.00%	10.00%	0.00%	20.00%	10
My family member has people who want to do things together with him/her.	10.00%	20.00%	20.00%	0.00%	10.00%	20.00%	0.00%	20.00%	10

Q11 Your family member is part of a couple.

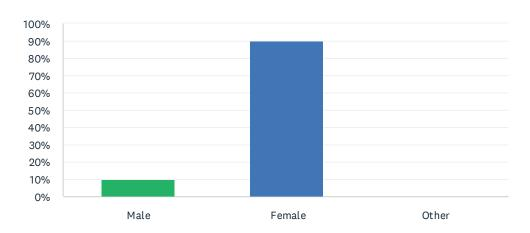
Answered: 10 Skipped: 0



ANSWER CHOICES	RESPONSES	
Yes	0.00%	0
No	100.00%	10
TOTAL		10

Q12 Your family member's gender is:

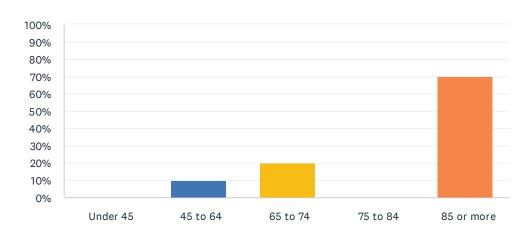
Answered: 10 Skipped: 0



ANSWER CHOICES	RESPONSES	
Male	10.00%	1
Female	90.00%	9
Other	0.00%	0
TOTAL		10

Q13 Your family member's age in years is:

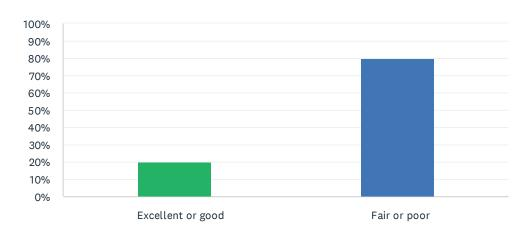
Answered: 10 Skipped: 0



ANSWER CHOICES	RESPONSES	
Under 45	0.00%	0
45 to 64	10.00%	1
65 to 74	20.00%	2
75 to 84	0.00%	0
85 or more	70.00%	7
TOTAL		10

Q14 Your family member's health is:

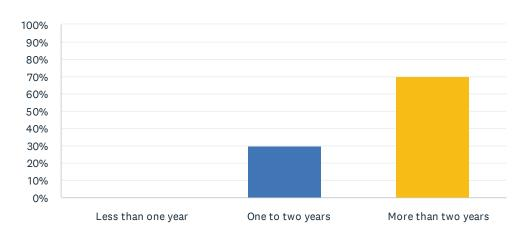
Answered: 10 Skipped: 0



ANSWER CHOICES	RESPONSES	
Excellent or good	20.00%	2
Fair or poor	80.00%	8
TOTAL		10

Q15 Your family member has lived at this LTC Home for:

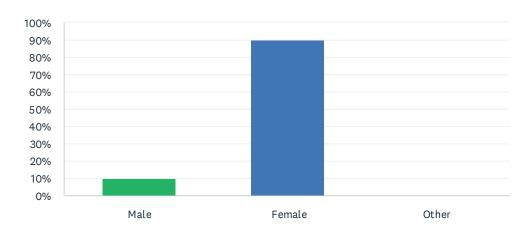
Answered: 10 Skipped: 0



ANSWER CHOICES	RESPONSES	
Less than one year	0.00%	0
One to two years	30.00%	3
More than two years	70.00%	7
TOTAL		10

Q16 Your gender is:

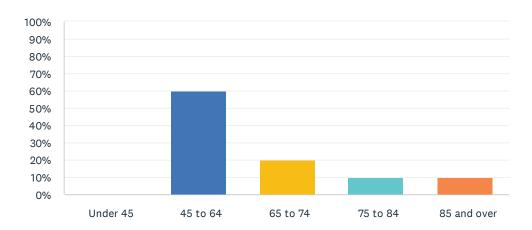
Answered: 10 Skipped: 0



ANSWER CHOICES	RESPONSES	
Male	10.00%	1
Female	90.00%	9
Other	0.00%	0
TOTAL		10

Q17 Your age in years is:

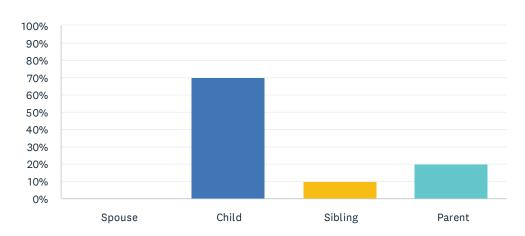
Answered: 10 Skipped: 0



ANSWER CHOICES	RESPONSES	
Under 45	0.00%	0
45 to 64	60.00%	6
65 to 74	20.00%	2
75 to 84	10.00%	1
85 and over	10.00%	1
TOTAL		10

Q18 Your relationship to the resident is:

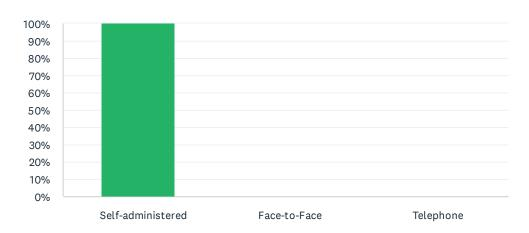
Answered: 10 Skipped: 0



ANSWER CHOICES	RESPONSES	
Spouse	0.00%	0
Child	70.00%	7
Sibling	10.00%	1
Parent	20.00%	2
TOTAL		10

Q19 Survey Method:

Answered: 10 Skipped: 0



ANSWER CHOICES	RESPONSES	
Self-administered	100.00%	10
Face-to-Face	0.00%	0
Telephone	0.00%	0
TOTAL		10