Q1 Privacy: First, I'd like to talk to you about privacy. For each statement, please answer with one of the available choices.



		Always	Don't Know Refused		No Response				
	NEVER	RARELY	SOMETIMES	MOST OF THE TIME	ALWAYS	DON'T KNOW	REFUSED	NO RESPONSE	TOTAL
I can be alone when I wish.	0.00%	0.00%	5.26% 2	39.47% 15	55.26% 21	0.00%	0.00%	0.00%	38
My privacy is respected when people care for me.	0.00%	0.00%	2.63% 1	21.05% 8	71.05% 27	0.00%	2.63%	2.63%	38

Q2 Food and Meals: The items that follow are about food. For each statement, please answer one of the available choices.

Answered: 39

Skipped: 0

100% 90% 80% 70% 60% 50% 40% 30% 20% 10% 0% I get my I have I enjoy Food is the favourite what I want. enough mealtimes. right foods in this variety in my temperature home. when I get... meals. Never Rarely Sometimes Most of the... Always Don't Know Refused No Response

	NEVER	RARELY	SOMETIMES	MOST OF THE TIME	ALWAYS	DON'T KNOW	REFUSED	NO RESPONSE	TOTAL
I get my favourite foods in this home.	2.56%	0.00%	17.95% 7	25.64% 10	53.85% 21	0.00%	0.00%	0.00%	39
I can eat what I want.	0.00%	0.00%	5.13%	35.90% 14	56.41% 22	2.56%	0.00%	0.00%	39
I have enough variety in my meals.	0.00%	0.00%	2.56% 1	23.08%	74.36% 29	0.00%	0.00%	0.00%	39
I enjoy mealtimes.	0.00%	0.00%	5.13%	17.95% 7	76.92% 30	0.00%	0.00%	0.00%	39
Food is the right temperature when I get to eat it.	0.00%	2.56%	0.00%	17.95% 7	76.92% 30	0.00%	2.56% 1	0.00%	39

Q3 What are your most favourite dishes that we offer?

Answered: 33 Skipped: 6

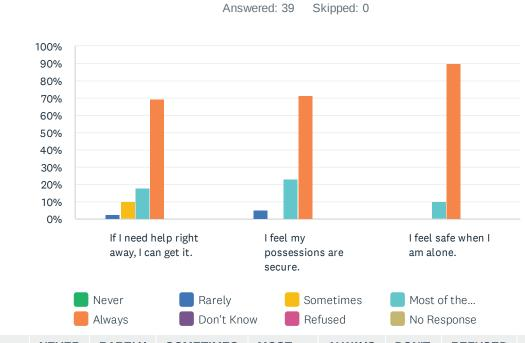
#	RESPONSES	DATE
1	Everything	12/21/2023 11:20 AM
2	Soups Turkey	12/19/2023 10:45 AM
3	Soups	12/12/2023 3:28 PM
4	pasta soup fish stir fry	11/15/2023 8:20 AM
5	chicken and fish pasta soups	11/1/2023 3:20 PM
6	Fish Chicken strips	10/26/2023 11:24 AM
7	Soups Sandwiches Fish	9/28/2023 8:57 AM
8	BBQ days	7/31/2023 10:29 AM
9	I look forward to all meals.	6/29/2023 1:38 PM
10	Not really.	6/27/2023 1:31 PM
11	Shrimp	6/27/2023 1:07 PM
12	Shrimp	6/27/2023 1:07 PM
13	Pancakes, waffles, beans and hotdogs.	6/22/2023 10:19 AM
14	Mac & cheese when they don't put mushrooms in it.	6/22/2023 9:43 AM
15	Mac & cheese when they don't put mushrooms in it.	6/22/2023 9:43 AM
16	Cream puffs	6/20/2023 10:15 AM
17	Cream puffs	6/20/2023 10:12 AM
18	Hamburgers Salads Cake and Ice cream	5/30/2023 3:33 PM
19	Chicken Potatoes Salads Ice cream	5/29/2023 3:16 PM
20	Shrimp	5/29/2023 3:11 PM
21	Soups sandwiches fish breakfast	5/11/2023 3:54 PM
22	Fish and chips Likes everything	4/20/2023 11:49 AM
23	Pasta Cookies	4/20/2023 11:42 AM
24	Potatoes Beef Pasta Deserts Special lunches	4/20/2023 11:32 AM
25	Potatoes Beef Pasta Deserts Special lunches	4/20/2023 11:32 AM
26	Soups pizza special lunches	4/4/2023 11:25 AM
27	Turkey Pasta with cheese Pies	3/30/2023 8:40 AM
28	Mac and cheese Fish and chips Deserts	3/1/2023 2:27 PM
29	Chicken dishes Pumpkin pie	2/23/2023 2:56 PM
30	Pasta, chicken dishes,	2/20/2023 1:21 PM
31	Spaghetti Nanaimo bars Ice cream sandwich	2/2/2023 3:51 PM
32	Spaghetti Nanaimo bars Ice cream sandwich	2/2/2023 3:42 PM
33	Pasta, fish, soups, pies	1/25/2023 1:27 PM

Q4 What are your least favourite dishes that we offer?

Answered: 17 Skipped: 22

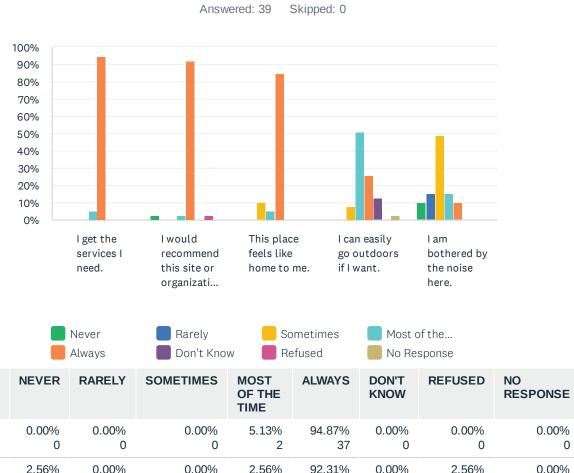
#	RESPONSES	DATE
1	No.	6/29/2023 1:38 PM
2	Rice.	6/27/2023 1:31 PM
3	Rice	6/27/2023 1:07 PM
4	Rice	6/27/2023 1:07 PM
5	Liver and pasta.	6/22/2023 10:19 AM
6	Mac &cheese when they put mushrooms in it.	6/22/2023 9:43 AM
7	Mac &cheese when they put mushrooms in it.	6/22/2023 9:43 AM
8	Hamburgers,	6/20/2023 10:15 AM
9	Hamburgers,	6/20/2023 10:12 AM
10	Green beans	5/29/2023 3:16 PM
11	Pasta	5/29/2023 3:11 PM
12	Fish	4/20/2023 11:42 AM
13	Green beans	3/30/2023 8:40 AM
14	N/A	2/23/2023 2:56 PM
15	Squash	2/2/2023 3:51 PM
16	Squash	2/2/2023 3:42 PM
17	N/A	1/25/2023 1:27 PM

Q5 Safety and Security: Now let's talk about safety. For each statement, please answer one of the available choices.



	NEVER	RARELY	SOMETIMES	MOST OF THE TIME	ALWAYS	DON'T KNOW	REFUSED	NO RESPONSE	TOTAL
If I need help right away, I can get it.	0.00%	2.56% 1	10.26% 4	17.95% 7	69.23% 27	0.00%	0.00%	0.00%	39
I feel my possessions are secure.	0.00%	5.13%	0.00%	23.08%	71.79% 28	0.00%	0.00%	0.00%	39
I feel safe when I am alone.	0.00%	0.00%	0.00%	10.26%	89.74% 35	0.00%	0.00%	0.00%	39

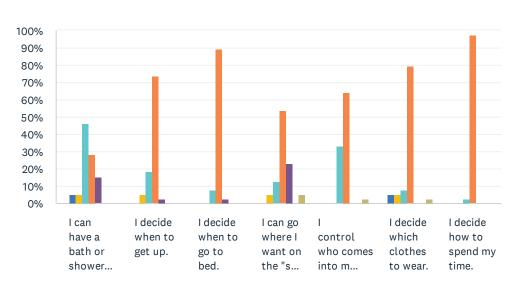
Q6 Comfort Items: The items that follow focus on your life here. For each statement, please answer with one of the available choices.



	NEVER	RARELY	SOMETIMES	MOST OF THE TIME	ALWAYS	KNOW	REFUSED	NO RESPONSE	TOTAL
I get the services	0.00%	0.00%	0.00%	5.13%	94.87%	0.00%	0.00%	0.00%	
I need.	0	0	0	2	37	0	0	0	39
I would	2.56%	0.00%	0.00%	2.56%	92.31%	0.00%	2.56%	0.00%	
recommend this site or organization to others.	1	0	0	1	36	0	1	0	39
This place feels	0.00%	0.00%	10.26%	5.13%	84.62%	0.00%	0.00%	0.00%	
like home to me.	0	0	4	2	33	0	0	0	39
I can easily go	0.00%	0.00%	7.69%	51.28%	25.64%	12.82%	0.00%	2.56%	
outdoors if I want.	0	0	3	20	10	5	0	1	39
I am bothered by	10.26%	15.38%	48.72%	15.38%	10.26%	0.00%	0.00%	0.00%	
the noise here.	4	6	19	6	4	0	0	0	39

Q7 Daily Decision Items (Autonomy): The items that follow focus on your daily decisions. For each statement, please answer with one of the available choices.





Never	Rarely	Sometimes	Most of the
Always	Don't Know	Refused	No Response

	NEVER	RARELY	SOMETIMES	MOST OF THE TIME	ALWAYS	DON'T KNOW	REFUSED	NO RESPONSE	TOTAL
I can have a bath or shower as often as I want.	0.00%	5.13%	5.13% 2	46.15% 18	28.21% 11	15.38% 6	0.00%	0.00%	39
I decide when to get up.	0.00%	0.00%	5.26%	18.42% 7	73.68% 28	2.63%	0.00%	0.00%	38
I decide when to go to bed.	0.00%	0.00%	0.00%	7.89% 3	89.47% 34	2.63%	0.00%	0.00%	38
I can go where I want on the "spur of the moment."	0.00%	0.00%	5.13% 2	12.82% 5	53.85%	23.08%	0.00%	5.13%	39
I control who comes into my room.	0.00%	0.00%	0.00%	33.33% 13	64.10% 25	0.00%	0.00%	2.56%	39
I decide which clothes to wear.	0.00%	5.13% 2	5.13%	7.69% 3	79.49% 31	0.00%	0.00%	2.56%	39
I decide how to spend my time.	0.00%	0.00%	0.00%	2.56%	97.44% 38	0.00%	0.00%	0.00%	39

my needs.

Q8 Respect by Staff: Now I'd like to discuss how you feel about staff here. For each statement, please answer one of the available choices.



	NEVER	RARELY	SOMETIMES	MOST OF THE TIME	ALWAYS	DON'T KNOW	REFUSED	NO RESPONSE	TOTAL
I am treated with respect by the staff.	0.00%	0.00%	0.00%	23.08%	76.92% 30	0.00%	0.00%	0.00%	39
Staff pay attention to me.	0.00%	0.00%	13.16% 5	15.79% 6	71.05% 27	0.00%	0.00%	0.00%	38
I can express my opinion without fear of consequences.	0.00%	2.56%	7.69% 3	0.00%	82.05% 32	5.13%	0.00%	2.56% 1	39
Staff respect what I like and dislike.	0.00%	0.00%	0.00%	17.95% 7	79.49% 31	2.56%	0.00%	0.00%	39
Incontinence products supplied by the Home meet	2.56%	0.00%	0.00%	7.69% 3	79.49% 31	5.13%	0.00%	5.13% 2	39

life the way ...

Q9 Staff Responsiveness: For each statement, please answer with one of the available choices.

Skipped: 0

Answered: 39

100% 90% 80% 70% 60% 50% 40% 30% 20% 10% 0% The care and Staff respond Caressant Care I get the support I get quickly when I staff respond to health services helps me live my ask for my suggestions. that I need.

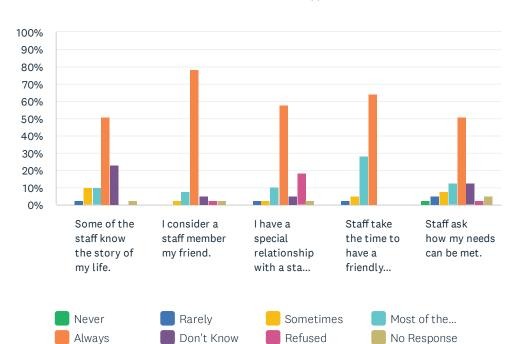
Never	Rarely	Sometimes	Most of the
Always	Don't Know	Refused	No Response

assistance.

	NEVER	RARELY	SOMETIMES	MOST OF THE TIME	ALWAYS	DON'T KNOW	REFUSED	NO RESPONSE	TOTAL
The care and support I get helps me live my life the way I want.	0.00%	5.13%	0.00%	10.26%	79.49% 31	2.56%	2.56%	0.00%	39
Staff respond quickly when I ask for assistance.	0.00%	2.56%	15.38% 6	20.51%	61.54% 24	0.00%	0.00%	0.00%	39
Caressant Care staff respond to my suggestions.	0.00%	5.13%	2.56% 1	12.82% 5	41.03% 16	23.08%	0.00%	15.38% 6	39
I get the health services that I need.	0.00%	0.00%	0.00%	10.26% 4	89.74% 35	0.00%	0.00%	0.00%	39

Q10 Staff-Resident Bonding: For each statement, please answer with one of the available choices.

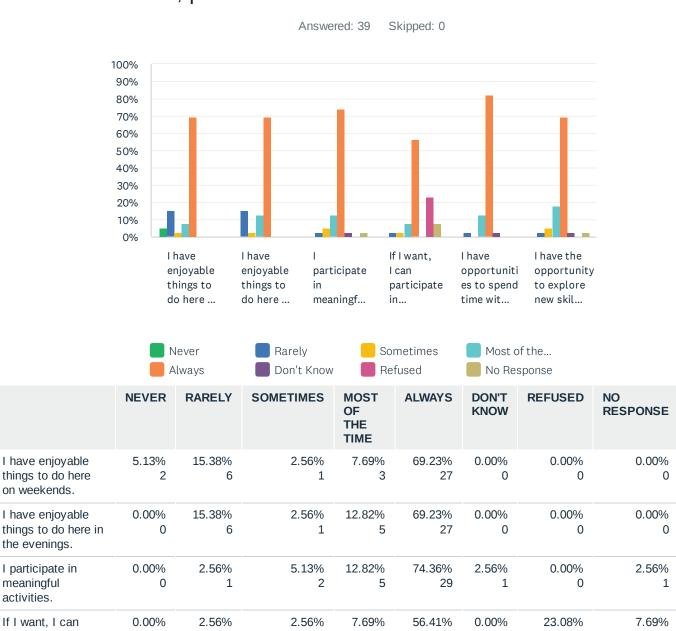
Answered: 39 Skipped: 0



	NEVER	RARELY	SOMETIMES	MOST OF THE TIME	ALWAYS	DON'T KNOW	REFUSED	NO RESPONSE	TOTAL
Some of the staff know the story of my life.	0.00%	2.56% 1	10.26% 4	10.26% 4	51.28% 20	23.08% 9	0.00%	2.56% 1	39
I consider a staff member my friend.	0.00%	0.00%	2.70% 1	8.11%	78.38% 29	5.41%	2.70%	2.70% 1	37
I have a special relationship with a staff member.	0.00%	2.63%	2.63% 1	10.53% 4	57.89% 22	5.26%	18.42% 7	2.63%	38
Staff take the time to have a friendly conversation with me.	0.00%	2.56%	5.13% 2	28.21%	64.10% 25	0.00%	0.00%	0.00%	39
Staff ask how my needs can be met.	2.56%	5.13%	7.69%	12.82% 5	51.28% 20	12.82% 5	2.56%	5.13%	39

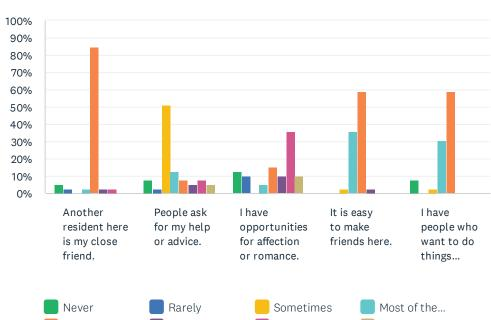
TOTAL

Q11 Activities: Now, let's look at how you feel about activities. For each statement, please answer with one of the available choices.



Q12 Personal Relationships: Next, we will talk about your relationships with others. For each statement, please answer with one of the available choices.

Answered: 39 Skipped: 0

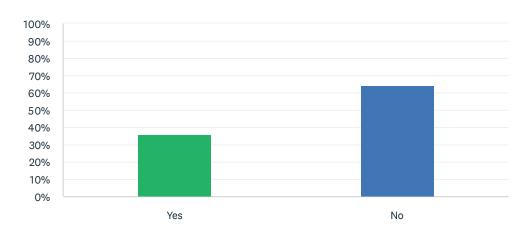


Never	Rarely	Sometimes	Most of the
Always	Don't Know	Refused	No Response

	NEVER	RARELY	SOMETIMES	MOST OF THE TIME	ALWAYS	DON'T KNOW	REFUSED	NO RESPONSE	TOTAL
Another resident here is my close friend.	5.13%	2.56% 1	0.00%	2.56% 1	84.62% 33	2.56%	2.56% 1	0.00%	39
People ask for my help or advice.	7.69% 3	2.56%	51.28% 20	12.82% 5	7.69%	5.13%	7.69% 3	5.13%	39
I have opportunities for affection or romance.	12.82% 5	10.26%	0.00%	5.13%	15.38% 6	10.26%	35.90% 14	10.26%	39
It is easy to make friends here.	0.00%	0.00%	2.56%	35.90% 14	58.97% 23	2.56% 1	0.00%	0.00%	39
I have people who want to do things together with me.	7.69%	0.00%	2.56%	30.77% 12	58.97% 23	0.00%	0.00%	0.00%	39

Q13 I am part of a couple.

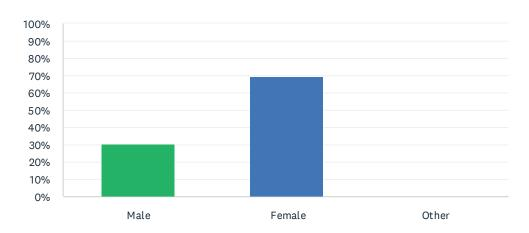
Answered: 39 Skipped: 0



ANSWER CHOICES	RESPONSES	
Yes	35.90%	14
No	64.10%	25
TOTAL		39

Q14 My gender is:

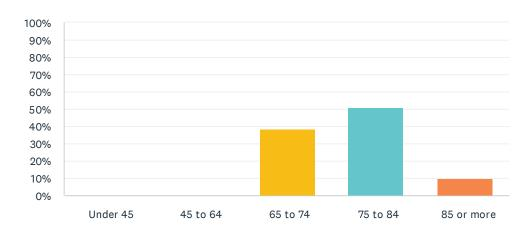
Answered: 39 Skipped: 0



ANSWER CHOICES	RESPONSES	
Male	30.77%	12
Female	69.23%	27
Other	0.00%	0
TOTAL		39

Q15 My age in years is:

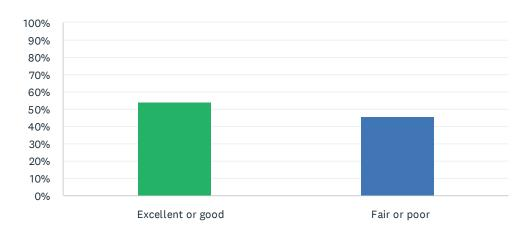
Answered: 39 Skipped: 0



ANSWER CHOICES	RESPONSES	
Under 45	0.00%	0
45 to 64	0.00%	0
65 to 74	38.46%	15
75 to 84	51.28%	20
85 or more	10.26%	4
TOTAL		39

Q16 My health is:

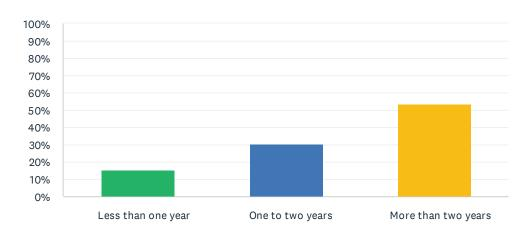
Answered: 37 Skipped: 2



ANSWER CHOICES	RESPONSES	
Excellent or good	54.05%	20
Fair or poor	45.95%	17
TOTAL		37

Q17 I have lived at this LTC Home for:

Answered: 39 Skipped: 0



ANSWER CHOICES	RESPONSES	
Less than one year	15.38%	6
One to two years	30.77%	12
More than two years	53.85%	21
TOTAL		39