10%

Rarely

Q1 Privacy: First, I'd like to talk to you about privacy. Please answer choosing one of the choices and feel free to provide any additional comments.

Answered: 17 Skipped: 0

100%
90%
80%
70%
60%
50%
40%
30%
20%

I feel my privacy is respected.

If I have a visitor I can find a place to visit in private if I wish.

Most of the...

Always

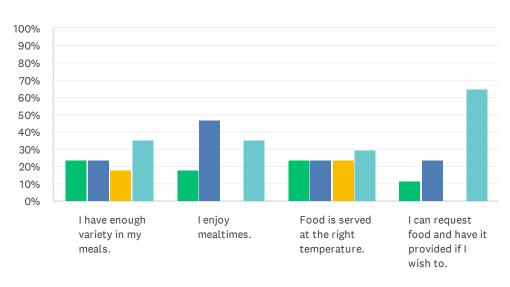
			,		
	RARELY	SOMETIMES	MOST OF THE TIME	ALWAYS	TOTAL
I feel my privacy is respected.	0.00%	23.53% 4	11.76% 2	64.71% 11	17
If I have a visitor I can find a place to visit in private if I wish.	0.00%	0.00%	11.76%	88.24% 15	17

Sometimes

17

Q2 Food and Meals: The items that follow are about food. For each statement, please answer one of the available choices.

Answered: 17 Skipped: 0



Rarely	Sometimes	Most of the	Always		
	RARELY	SOMETIMES	MOST OF THE TIME	ALWAYS	TOTAL
I have enough variety in my meals.	23.53% 4	23.53% 4	17.65% 3	35.29% 6	17
I enjoy mealtimes.	17.65% 3	47.06% 8	0.00%	35.29% 6	17
Food is served at the right temperature.	23.53% 4	23.53% 4	23.53% 4	29.41% 5	17
I can request food and have it provided if I wish	to. 11.76%	23.53%	0.00%	64.71%	

#	OTHER COMMENTS (PLEASE SPECIFY)	DATE
1	Food is often cold	8/15/2024 1:35 PM
2	Food not always hot enough	8/15/2024 1:33 PM
3	Food is served too cold	8/15/2024 1:32 PM

Q3 What foods would you like to see offered?

Answered: 9 Skipped: 8

#	RESPONSES	DATE
1	sweet pickles	8/15/2024 1:33 PM
2	fresh fish	8/15/2024 1:32 PM
3	scrambled eggs, boiled potatoes	4/19/2024 11:32 AM
4	fried chicken	4/19/2024 10:49 AM
5	different cold cuts steak	4/18/2024 3:35 PM
6	chowders	4/18/2024 3:30 PM
7	Cabbage Rolls, Meatloaf - more often	4/7/2024 9:20 AM
8	Meatloaf Shepherds Pie	3/4/2024 11:21 AM
9	Bacon & Tomato Sandwiches	3/4/2024 11:19 AM

Q4 What are your least favourite dishes that we offer?

Answered: 12 Skipped: 5

#	RESPONSES	DATE
1	sweet potatoes	8/15/2024 1:36 PM
2	Cottage cheese	8/15/2024 1:33 PM
3	french fries, sweet potato fries	8/15/2024 1:32 PM
4	soups	8/12/2024 12:33 PM
5	fish	4/19/2024 11:32 AM
6	liver	4/19/2024 10:49 AM
7	liver	4/18/2024 3:35 PM
8	pork	4/18/2024 3:30 PM
9	eggs	4/18/2024 2:34 PM
10	pork	4/18/2024 2:31 PM
11	Fish	4/7/2024 9:20 AM
12	Pasta	3/4/2024 11:21 AM

Q5 Safety and Security: Now let's talk about safety. For each statement, please answer one of the available choices.



Rarely	ometimes	Most of the	Always		
	RARELY	SOMETIMES	MOST OF THE TIME	ALWAYS	TOTAL
If I need help with something, I can get it.	0.00%	5.88%	11.76%	82.35%	
	0	1	2	14	17
I feel safe here.	5.88%	0.00%	11.76%	82.35%	
	1	0	2	14	17
Do you have any concerns with safety or comfort?	76.47%	0.00%	5.88%	17.65%	
	13	0	1	3	17

or comfort?

Rarelv

my requests i...

Alwavs

Q6 Comfort Items: The items that follow focus on your life here. For each statement, please answer with one of the available choices.

Skipped: 0 Answered: 17 100% 90% 80% 70% 60% 50% 40% 30% 20% 10% 0% The home is I can go I am bothered kept tidy and outdoors if I by the noise environmental clean. want to (with here. team responds to

assistance if...

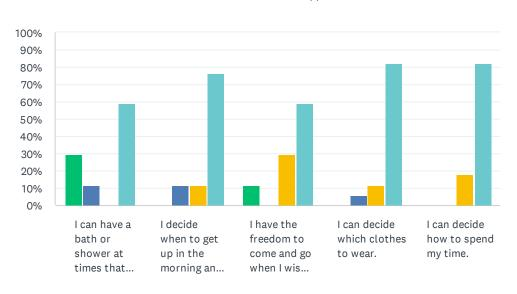
Sometimes

narety contentions	1 1031	71	wayo		
	RARELY	SOMETIMES	MOST OF THE TIME	ALWAYS	TOTAL
The home is kept tidy and clean.	0.00%	5.88% 1	35.29% 6	58.82% 10	17
I can go outdoors if I want to (with assistance if necessary).	0.00%	5.88% 1	5.88% 1	88.24% 15	17
I am bothered by the noise here.	29.41% 5	41.18% 7	5.88% 1	23.53% 4	17
The environmental team responds to my requests in a timely manner.	0.00%	6.25% 1	18.75%	75.00% 12	16

Most of the...

Q7 Daily Decision Items (Autonomy): The items that follow focus on your daily decisions. For each statement, please answer with one of the available choices.

Answered: 17 Skipped: 0



Mos	st of the	Always		
RARELY	SOMETIMES	MOST OF THE TIME	ALWAYS	TOTAL
29.41% 5	11.76% 2	0.00%	58.82% 10	17
0.00%	11.76% 2	11.76%	76.47% 13	17
11.76%	0.00%	29.41% 5	58.82% 10	17
0.00%	5.88% 1	11.76% 2	82.35% 14	17
0.00%	0.00%	17.65% 3	82.35% 14	17
	29.41% 5 0.00% 0 11.76% 2 0.00% 0	RARELY SOMETIMES 29.41% 11.76% 5 2 0.00% 11.76% 0 2 11.76% 0.00% 2 0 0.00% 5.88% 0 1 0.00% 0.00%	RARELY SOMETIMES MOST OF THE TIME 29.41% 11.76% 0.00% 5 2 0 0.00% 11.76% 11.76% 0 2 2 11.76% 0.00% 29.41% 2 0 5 0.00% 5.88% 11.76% 0 1 2 0.00% 0.00% 17.65%	RARELY SOMETIMES MOST OF THE TIME ALWAYS 29.41% 11.76% 0.00% 58.82% 5 2 0 10 0.00% 11.76% 11.76% 76.47% 0 2 2 13 11.76% 0.00% 29.41% 58.82% 2 0 5 10 0.00% 5.88% 11.76% 82.35% 0 1 2 14 0.00% 0.00% 17.65% 82.35%

Q8 Respect by Staff: Now I'd like to discuss how you feel about staff here. For each statement, please answer with one of the available choices.

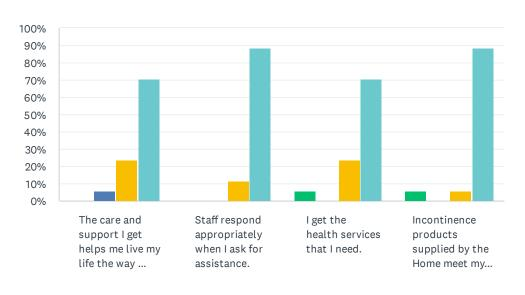


Rarely Somet	imes	Most of the	Always		
	RARELY	SOMETIMES	MOST OF THE TIME	ALWAYS	TOTAL
I am treated with respect by the staff.	0.00%	0.00%	5.88% 1	94.12% 16	17
I feel I have a voice and staff listen to me.	5.88%	0.00%	11.76% 2	82.35% 14	17
I can express my opinion without fear of consequences.	5.88% 1	0.00%	23.53% 4	70.59% 12	17

Rarely

Q9 Staff Responsiveness: For each statement, please answer with one of the available choices.

Answered: 17 Skipped: 0



	RARELY	SOMETIMES	MOST OF THE TIME	ALWAYS	TOTAL
The care and support I get helps me live my life the way I want.	0.00%	5.88% 1	23.53% 4	70.59% 12	17
Staff respond appropriately when I ask for assistance.	0.00%	0.00%	11.76% 2	88.24% 15	17
I get the health services that I need.	5.88%	0.00%	23.53%	70.59% 12	17
Incontinence products supplied by the Home meet my needs.	5.88% 1	0.00%	5.88%	88.24% 15	17

Sometimes

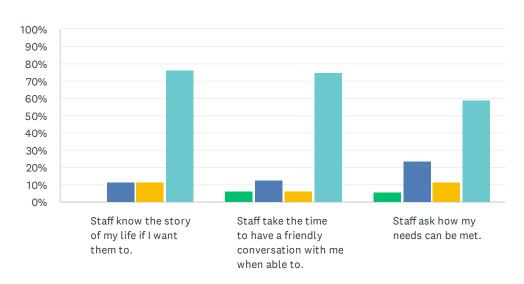
Most of the...

Always

Rarelv

Q10 Staff-Resident Bonding: For each statement, please answer with one of the available choices.

Answered: 17 Skipped: 0



			- 3 -		
	RARELY	SOMETIMES	MOST OF THE TIME	ALWAYS	TOTAL
Staff know the story of my life if I want them to.	0.00%	11.76% 2	11.76% 2	76.47% 13	17
Staff take the time to have a friendly conversation with me when able to.	6.25% 1	12.50% 2	6.25% 1	75.00% 12	16
Staff ask how my needs can be met.	5.88%	23.53%	11.76%	58.82% 10	17

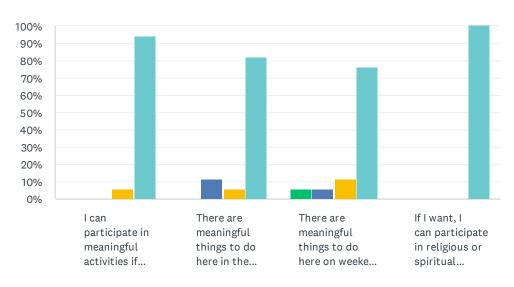
Sometimes

Most of the...

Alwavs

Q11 Activities: Now, let's look at how you feel about activities. For each statement, please answer with one of the available choices.

Answered: 17 Skipped: 0



Rarely	Sometimes	Most of the	Always

	RARELY	SOMETIMES	MOST OF THE TIME	ALWAYS	TOTAL
I can participate in meaningful activities if I wish to.	0.00%	0.00%	5.88% 1	94.12% 16	17
There are meaningful things to do here in the evenings if I wish to.	0.00%	11.76% 2	5.88% 1	82.35% 14	17
There are meaningful things to do here on weekends if I wish to.	5.88%	5.88% 1	11.76% 2	76.47% 13	17
If I want, I can participate in religious or spiritual activities that have meaning to me.	0.00%	0.00%	0.00%	100.00% 17	17

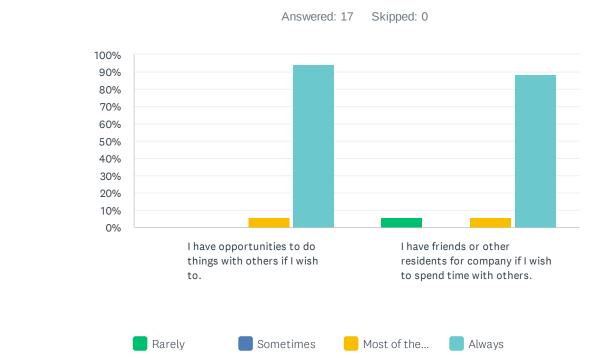
#	OTHER COMMENTS (PLEASE SPECIFY)	DATE
1	more movies	8/15/2024 1:32 PM

Q12 Are there any programs or activities that you would like to see offered here?

Answered: 1 Skipped: 16

#	RESPONSES	DATE
1	More of the same activities	8/15/2024 1:38 PM

Q13 Personal Relationships: Next, we will talk about your relationships with others. For each statement, please answer with one of the available choices.



	RARELY	SOMETIMES	MOST OF THE TIME	ALWAYS	TOTAL
I have opportunities to do things with others if I wish to.	0.00%	0.00%	5.88% 1	94.12% 16	17
I have friends or other residents for company if I wish to spend time with others.	5.88%	0.00%	5.88%	88.24% 15	17

Q14 I would recommend this home to others.

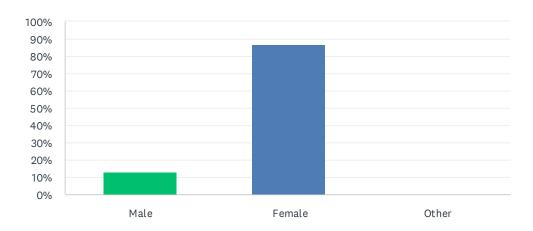


	(NO LABEL)	TOTAL	WEIGHTED AVERAGE				
Rarely	100.00%	0.00%	0.00%	0.00%	0.00%	1	1.00
Sometimes	0.00%	0.00%	0.00%	0.00%	0.00%		1.00
	0	0	0	0	0	0	0.00
Most of the time	100.00%	0.00%	0.00%	0.00%	0.00%		
	1	0	0	0	0	1	1.00
Always	92.86%	0.00%	0.00%	0.00%	7.14%		
	13	0	0	0	1	14	1.29

#	COMMENTS (PLEASE SPECIFY)	DATE
1	unsure	3/4/2024 11:21 AM

Q15 My gender is:

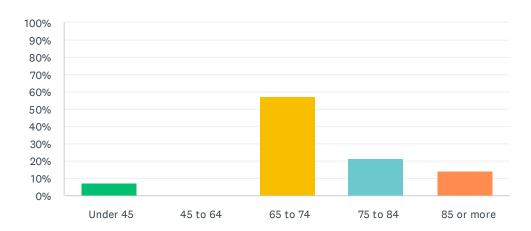
Answered: 15 Skipped: 2



ANSWER CHOICES	RESPONSES	
Male	13.33%	2
Female	86.67%	13
Other	0.00%	0
TOTAL		15

Q16 My age in years is:

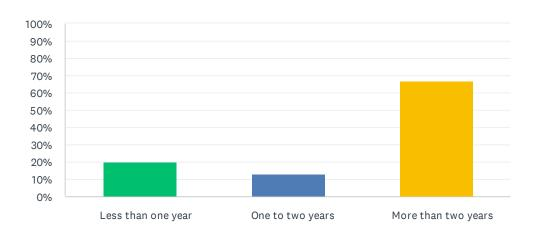
Answered: 14 Skipped: 3



ANSWER CHOICES	RESPONSES	
Under 45	7.14%	1
45 to 64	0.00%	0
65 to 74	57.14%	8
75 to 84	21.43%	3
85 or more	14.29%	2
TOTAL		14

Q17 I have lived at this LTC Home for:

Answered: 15 Skipped: 2



ANSWER CHOICES	RESPONSES	
Less than one year	20.00%	3
One to two years	13.33%	2
More than two years	66.67%	10
TOTAL		15

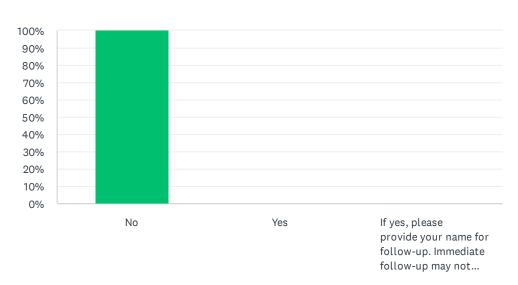
Q18 CommentsDo you have any additional comments you'd like to share?

Answered: 0 Skipped: 17

#	RESPONSES	DATE
	There are no responses.	

Q19 Would you like someone to contact you regarding your comments?





ANSWER C	HOICES		RESPONS	ES
No			100.00%	5
Yes			0.00%	0
If yes, please provide your name for follow-up. Immediate follow-up may not happen as survey results are reviewed semiannually, if time sensitive please talk to the Executive Director with any concerns.		0.00%	0	
Total Respon	ndents: 5			
#	IF YES, PLEASE PROVIDE YOUR NAME FOR FOLLOW-UP. IMMEDIATE FOLLOW-UP MAY NOT HAPPEN AS SURVEY RESULTS ARE REVIEWED SEMIANNUALLY, IF TIME SENSITIVE PLEASE TALK TO THE EXECUTIVE DIRECTOR WITH ANY CONCERNS.	DATE		
	There are no responses.			